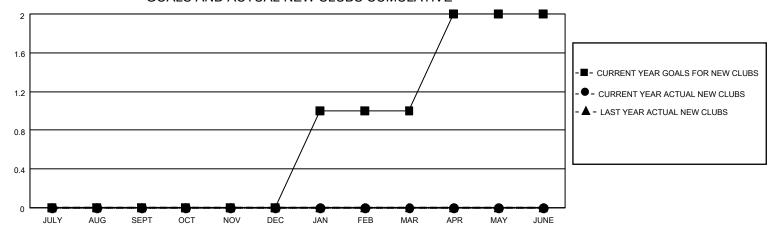
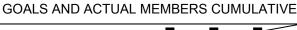
MONTHLY MEMBERSHIP PROGRESS REPORT

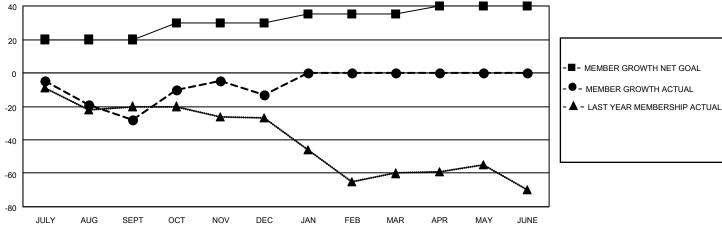
LOCATION TEXAS District 2 X3 Results as of: 12/31/2021

| Clubs RESULTS FOR 2021-2022 | | | | Members RESULTS FOR 2021-2022 | | | |
|-----------------------------|---|---|---|-------------------------------|----|----|----|
| | | | | | | | |
| JULY/AUG/SEPT | 0 | 0 | 1 | JULY/AUG/SEPT | 20 | 62 | 84 |
| OCT/NOV/DEC | 0 | 0 | 0 | OCT/NOV/DEC | 10 | 67 | 42 |
| JAN/FEB/MAR | 1 | 0 | 0 | JAN/FEB/MAR | 5 | 0 | 0 |
| APR/MAY/JUNE | 1 | 0 | 0 | APR/MAY/JUNE | 5 | 0 | 0 |

GOALS AND ACTUAL NEW CLUBS CUMULATIVE







| DROPPED CLUBS: 1 | | 32 CLUBS OF 49 ADDED 1 OR | GENDER DISTRIBUTION | | |
|------------------|-----|---------------------------|---|------------------------------|--|
| | | MORE NEW MEMBERS | MALE FEMALE | 864 (63.95%) 487 (36.05%) | |
| DROPPED MEMBERS | | | NON BINARY PREFER NOT TO ANSWER | 0 (0.00%) 0 (0.00%) | |
| DECEASED | 14 | | | (0.0070) | |
| CLUB CANCELLED | 15 | CLICK HERE FOR CUMULATIVE | TOTAL FAMILY UNIT MEMBERS 160 FAMILY MEMBERS PAYING HALF DUES 80 | | |
| OTHER | 97 | MEMBERSHIP DATA | | | |
| TOTAL | 126 | | | | |